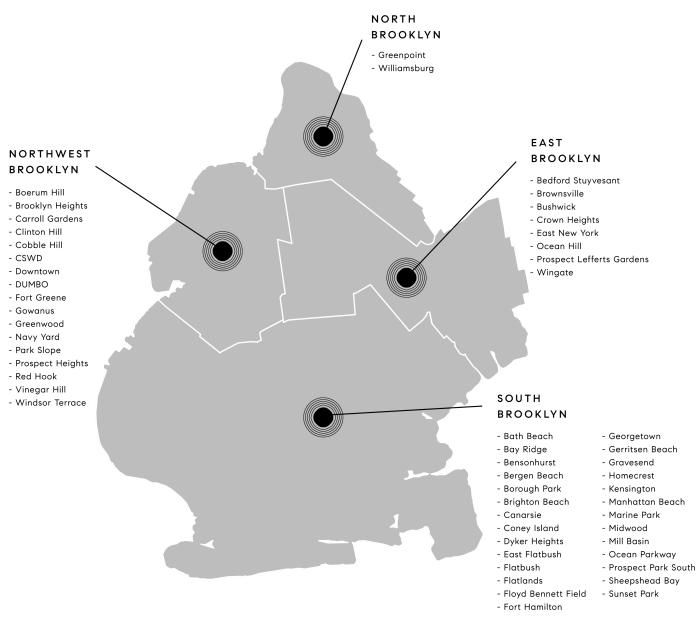


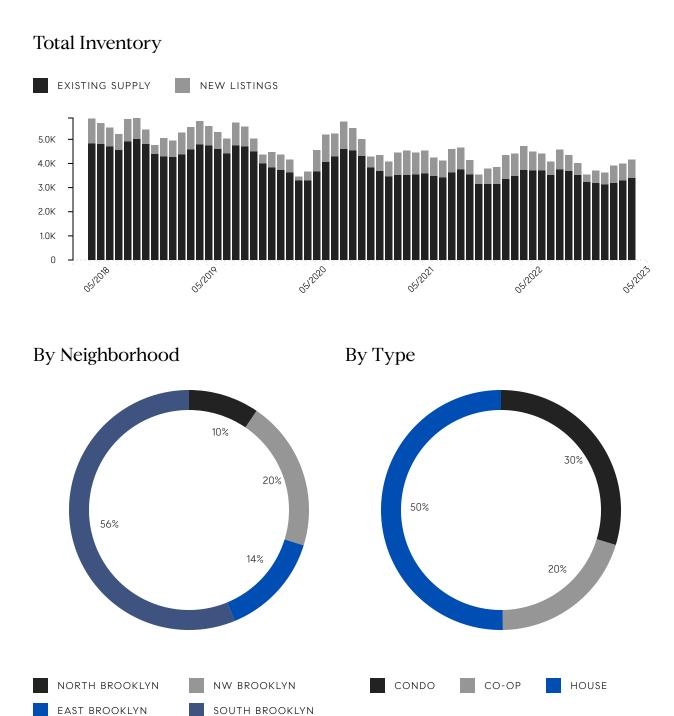
MAY 2023

568 1st Street

#### NEIGHBORHOOD MAP

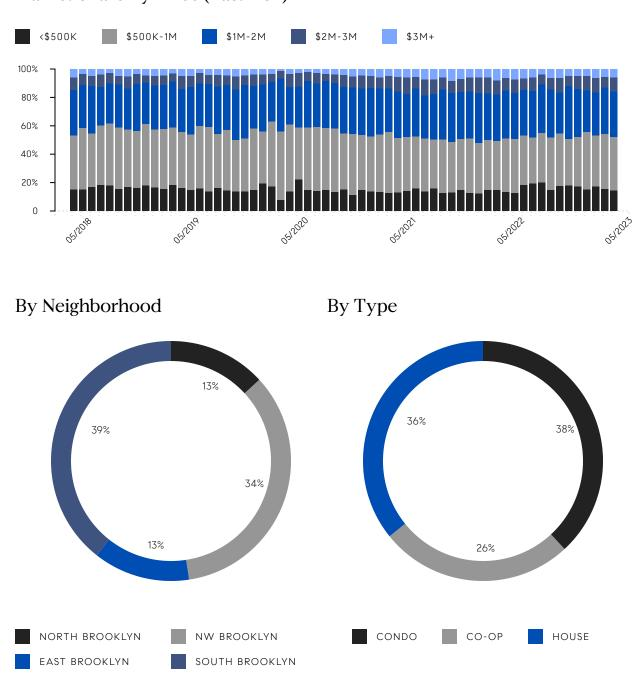


#### INVENTORY



Compass Brooklyn Monthly Market Insights

#### CONTRACTS SIGNED



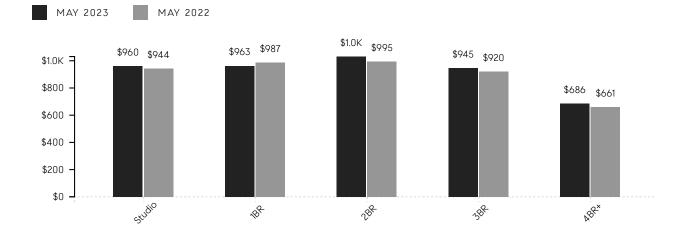
### Market Share By Price (Last Ask)

Compass

Brooklyn Monthly Market Insights

#### OVERALL

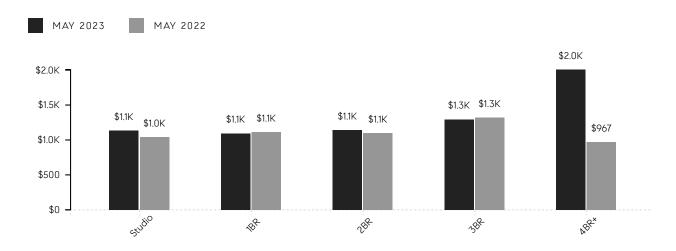
	MAY 2023	APR 2023	% CHANGE	MAY 2022	% CHANGE
AVERAGE SALE PRICE	\$1,278,623	\$1,284,281	-0.4%	\$1,248,016	2.5%
MEDIAN SALE PRICE	\$960,000	\$966,427	-0.7%	\$970,625	-1.1%
AVERAGE PRICE PER SQUARE FOOT	\$903	\$877	3.0%	\$877	3.0%
AVERAGE DAYS ON MARKET	127	136	-6.6%	143	-11.2%
AVERAGE DISCOUNT	5%	6%	-	3%	-
INVENTORY	3,393	3,297	2.9%	3,734	-9.1%
CONTRACTS SIGNED	774	602	28.6%	833	-7.1%



### Average Price Per Square Foot

#### CONDOS

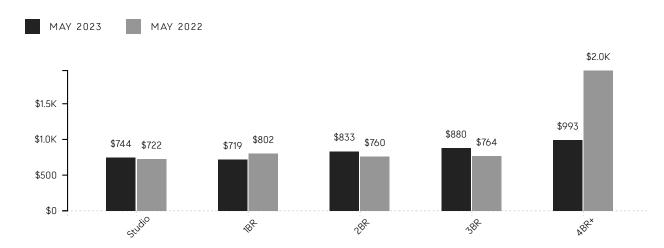
	MAY 2023	APR 2023	% CHANGE	MAY 2022	% CHANGE
AVERAGE SALE PRICE	\$1,199,767	\$1,352,189	-11.3%	\$1,218,514	-1.5%
MEDIAN SALE PRICE	\$908,788	\$1,045,000	-13.0%	\$930,000	-2.3%
AVERAGE PRICE PER SQUARE FOOT	\$1,165	\$1,231	-5.4%	\$1,139	2.3%
AVERAGE DAYS ON MARKET	121	153	-20.9%	166	-27.1%
AVERAGE DISCOUNT	3%	3%	-	1%	-
INVENTORY	1,008	976	3.3%	1,274	-20.9%
CONTRACTS SIGNED	295	236	25.0%	329	-10.3%



### Average Price Per Square Foot

### CO-OPS

	MAY 2023	APR 2023	% CHANGE	MAY 2022	% CHANGE
AVERAGE SALE PRICE	\$732,396	\$645,184	13.5%	\$739,127	-0.9%
MEDIAN SALE PRICE	\$502,500	\$454,822	10.5%	\$545,500	-7.9%
AVERAGE PRICE PER SQUARE FOOT	\$770	\$700	10.0%	\$786	-2.0%
AVERAGE DAYS ON MARKET	143	127	12.6%	132	8.3%
AVERAGE DISCOUNT	3%	5%	-	2%	-
INVENTORY	680	684	-0.6%	806	-15.6%
CONTRACTS SIGNED	202	149	35.6%	221	-8.6%



### Average Price Per Square Foot

### HOUSES

	MAY 2023	APR 2023	% CHANGE	MAY 2022	% CHANGE
AVERAGE SALE PRICE	\$1,569,175	\$1,446,354	8.5%	\$1,464,012	7.2%
MEDIAN SALE PRICE	\$1,180,000	\$1,081,500	9.1%	\$1,150,000	2.6%
AVERAGE PRICE PER SQUARE FOOT	\$645	\$623	3.5%	\$647	-0.3%
AVERAGE DAYS ON MARKET	123	127	-3.1%	126	-2.4%
AVERAGE DISCOUNT	10%	10%	-	6%	-
INVENTORY	1,705	1,637	4.2%	1,654	3.1%
CONTRACTS SIGNED	277	217	27.6%	283	-2.1%

COMPASS

 $\sim$   $\sim$   $\sim$   $\sim$   $\sim$ / / / / / / / //// | | | | | / ------

Compass makes no representations or warranties, express or implied, with respect to future market conditions or prices of residential product at the time the subject property or any competitive property is complete and ready for occupancy or with respect to any report, study, finding, recommendation or other information provided by Compass herein. Moreover, no warranty, express or implied, is made or should be assumed regarding the accuracy, adequacy, completeness, legality, reliability, merchantability or fitness for a particular purpose of any information, in part or whole, contained herein. All material is presented with the understanding that Compass shall not be deemed to provide legal, accounting or other professional services. This is not intended to solicit the purchase or sale of any property. Any and all such warranties are hereby expressly disclaimed. Equal Housing Opportunity.

© Compass. All Rights Reserved. This information may not be copied, used or distributed without Compass' consent.